Newspaper Narratives

Resources⁴ Educators
THE PORTAL TO TEXAS HISTORY

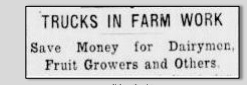

click on the picture



click on the picture

Texas Truck Farming

click on the pictures & shape [star]

http://education.texashistory.unt.edu

1

Resources⁴ Educators
THE PORTAL TO TEXAS HISTORY

Students will view online newspapers to learn about Texas Truck Farming. They will follow the permalinks embedded on each slide, as well as use the "Truck Farming" worksheet among others.

Discover the numerous links embedded within this power point, you may select a few slides to use or have students view just the slide show

How to view the articles:

1. students use the slides_with_notes power point
2. from the slide, click on the picture or shapes [cotton bale]
3. then click on the zoom link, located on the right side of the page
4. locate and read the article (*download to read*)

http://education.texashistory.unt.edu

2

From Producer to Consumer

Resources⁴ Educators
THE PORTAL TO TEXAS HISTORY

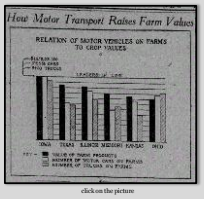

click on the picture

Truck Farming is cultivating fruit or vegetable crops to transport to distant markets.

Use the "text the word" worksheet to learn the vocabulary.

Vocabulary

- Asparagus
- Sorghum
- Cotton
- Rice
- Fruit
- Sweet Potatoes
- Carrots
- Tobacco
- Tomatoes
- Cauliflower
- Irish Potatoes
- Acres
- Artesian Well

http://education.texashistory.unt.edu

3

Artesian Wells

Resources⁴ Educators
THE PORTAL TO TEXAS HISTORY

click on the picture

click on the picture
& shapes [stars]

Use the links to find out more about Truck Farming

http://education.texashistory.unt.edu

4

Texas Farming

Resources⁴ Educators
THE PORTAL TO TEXAS HISTORY

click on the pictures

click on the pictures

click on the pictures

http://education.texashistory.unt.edu

click on text

5

Truck Farming today!

Resources⁴ Educators
THE PORTAL TO TEXAS HISTORY

Class Discussion

How does Truck Farming stand today?
What changes if any have taken place?

http://education.texashistory.unt.edu

6